### 8,10, 12# SLEDGE HANGER KIT P/N K5010-12


#### **INSTALLATION INSTRUCTIONS**

For additional assistance call 888-514-0083 between 8AM-5PM EST or email: info@pactoolmounts.com

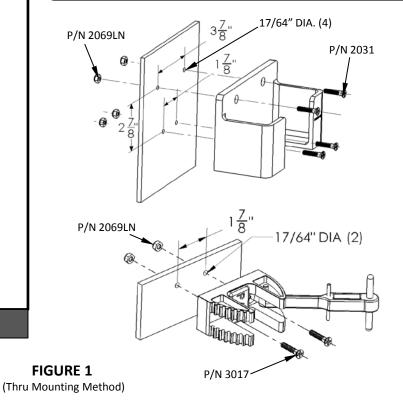
## **CAUTION**

To avoid the risk of personal injury, property damage or product damage, please use the included fasteners for mounting.

- \* The bracket must be securely mounted to a stable surface and material.
- \* When mounting bracket to PAC TRAC aluminum products P/N 7000, P/N 7020, P/N 7040, P/N 7050 with the included Trac Lok inserts P/N 7016, torque the screws to a maximum 15 in-lbs.
- \* PAC recommends regular and frequent inspections to be certain of proper operation and installation.



STANDARD MTG. HARDWARE	QTY
½-20 x 1 S.S. P/N 2031 S.S. Flat Head Screw	4
74-20 P/N 2069LN Nylon Locking Nut	4
CTANDARD ATC HARRIAGE	
STANDARD MTG. HARDWARE	QTY
STANDARD MITG. HARDWARE  %-20 x 1 S.S. P/N 3017 S.S. Pan Head Screw	QTY 2



#### 8,10, 12# SLEDGE HANGER KIT P/N K5010-12


#### **INSTALLATION INSTRUCTIONS**

For additional assistance call 888-514-0083 between 8AM-5PM EST or email: info@pactoolmounts.com

# **CAUTION**

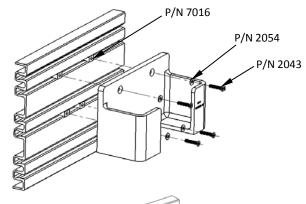
To avoid the risk of personal injury, property damage or product damage, please use the included fasteners for mounting.

- \* The bracket must be securely mounted to a stable surface and material.
- \* When mounting bracket to PAC TRAC aluminum products P/N 7000, P/N 7020, P/N 7040, P/N 7050 with the included Trac Lok inserts P/N 7016, torque the screws to a maximum 15 in-lbs.
- \* PAC recommends regular and frequent inspections to be certain of proper operation and installation.



PAC TRA	QTY		
	P/N 2043	#10-24 x 1 S.S. Flat Head Screw	4
0	P/N 2054	#10 S.S. Washer	4
	P/N 7016	TRAC LOK INSERT	4

PAC TRAC MTG. HARDWARE			QTY
	P/N 2046	#10-24 x 1 S.S. S.S. Pan Head Screw	2
	P/N 7016	TRAC LOK INSERT	2



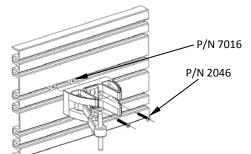


FIGURE 2 (PAC TRAC Mounting)